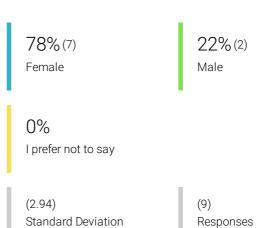
# Governor's Diversity Survey

Please fill in questions to allow the school to evaluate the diversity of the governing body. This is voluntary and individual responses will be completely confidential. Any information shared will be handled in line with the GDPR regulations. For all questions there is the option to miss it out or mark that you prefer not to say. When you finish please click the button at the end to submit your answers.

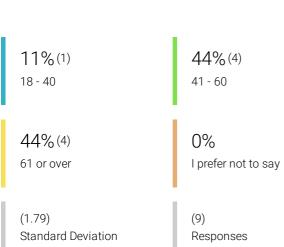
1 What is your gender?






**2** What was your age group on your last birthday?





### 3 Do you have a disability?



#### 0%

I have a disability and require additional support and/or adjustments in order to fully participate as a member of the governing body.

#### 0%

I have a disability but require no additional support and/or adjustments in order to fully participate as a member of the governing body.

#### 100%(9)

I do not have a disability

#### 0%

I prefer not to say

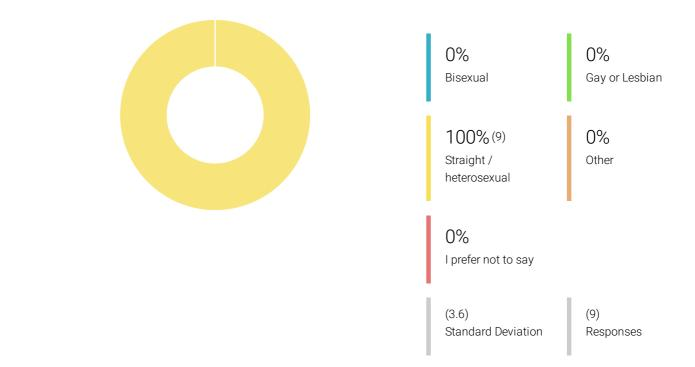
(3.9)

Standard Deviation


(9)

Responses

### **4** Which of the following best describes your sexual orientation?



## **5** What is your ethnic group?



0%

Asian or Asian British 0%

Black, Black British, Caribbean or African

0%

Mixed or multiple ethnic groups

100%(9)

White

0%

Arab

0%

Hispanic or Latino

0%

Other

0%

I prefer not to say

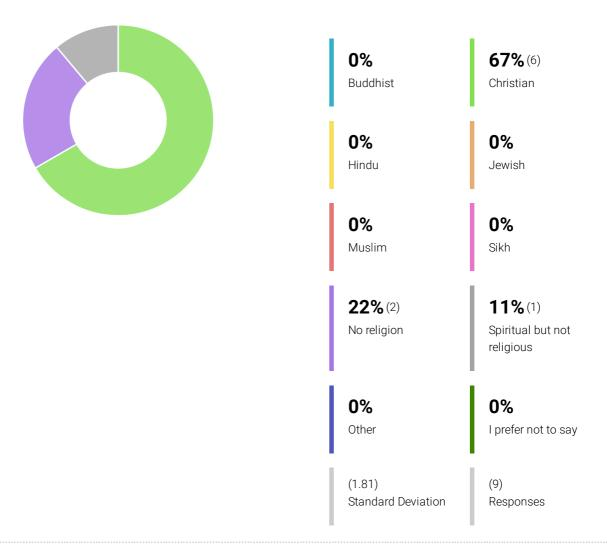
(2.98)

Standard Deviation

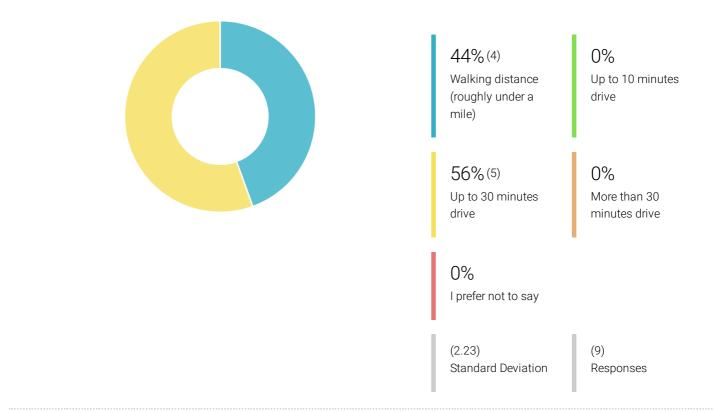
(9)

Responses

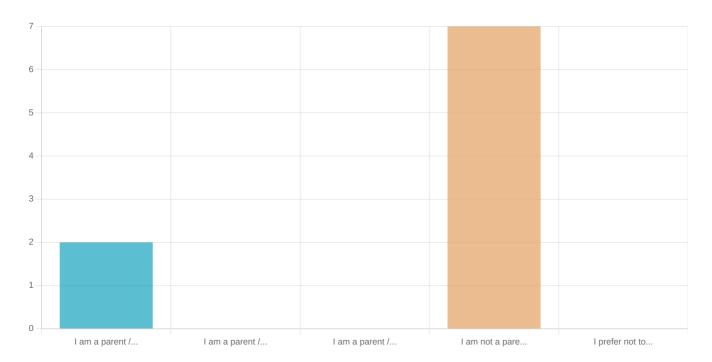
### 6 iWhat is your religion?



### **7** How close do you live to the school? (Either Lowick or Holy Island - pick the closest to you)



## **8** What is your experience of the school as a parent or carer?



22%(2)

I am a parent / carer of a child currently of school age 0%

I am a parent / carer of a child currently of preschool age 0%

I am a parent / carer of a child who has completed their education 78%(7)

I am not a parent or a carer

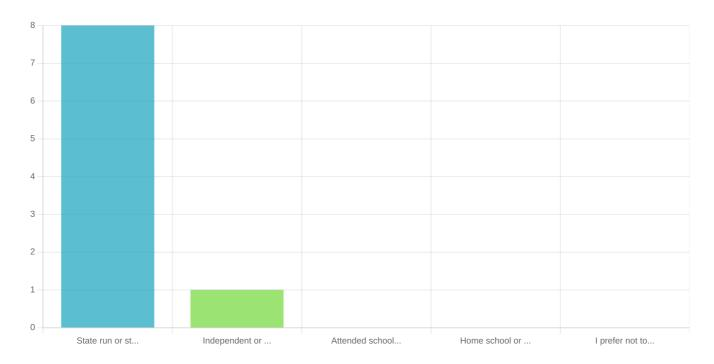
0%

I prefer not to say

(9)

Responses

### **9** What kind of school did you attend between the ages of 11 and 16?



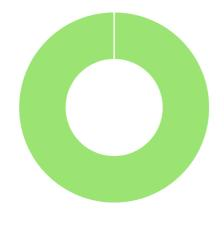
89% (8) State run or state funded school  $11\% \, (1)$  Independent or fee paying school

0% Attended school outside of the UK 0% Home school or other

0% I prefer not to say

(9) Responses

## **10** What is your experience of the care system?



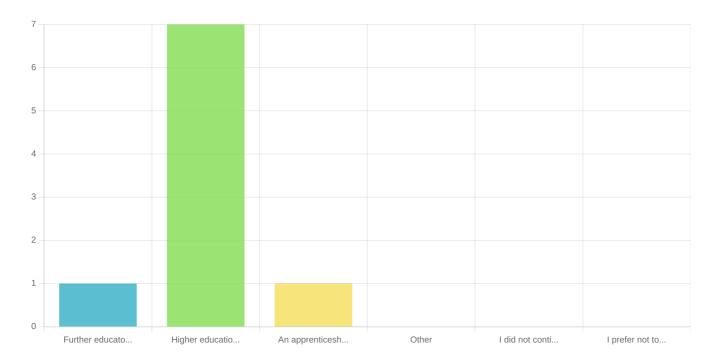
0%
I have been looked after / in the care of the local authority during all or some of my childhood

100% (9)
I was not looked
after / in the care of
the local authority

0%
I prefer not to say

(4.24) Standard Deviation (9) Responses

## **11** Did you continue education after leaving school?



 $11\% \, (1)$  Further educatoin (sixth form / college)

 $78\% \, (7)$  Higher education (university)

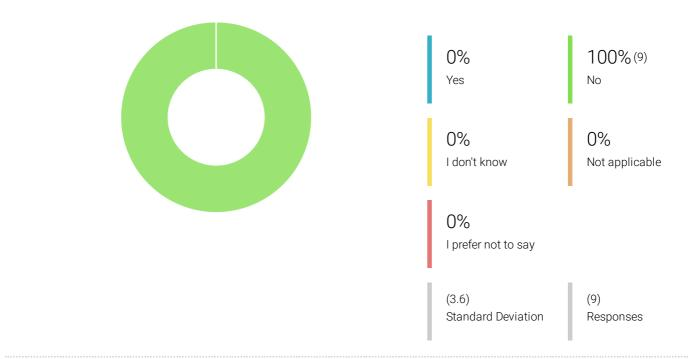
 $11\% \, (1)$  An apprenticeship route

0% Other

0%
I did not continue my education

0% I prefer not to say

(9) Responses 12 Were you eligible for free school meals at any point during your education?



13 Any further comments you would like to share